



### LORO-X combined Main-Emergency parapet drainage system

main drainage and emergency drainage integrated in one system

Main drainage Weir 0 mm		Emergency drainage	Weir 40 mm	
Gravity flow Water height 35 mm		Siphonic flow	Water height 75 mm	combined
Silent		Silent Power		

#### The LORO-X combined main & emergency system

with the "pipe-in-pipe principle", for which LORO has applied a patent, unites a silent gravity main drainage with a silent power siphonic emergency drainage in a single drainage system.

**Space saving:** A single drain with just one opening in the parapet and thus just one recess in the heat insulation is required for both the main and the emergency drainage. Thanks to the "pipe-in pipe principle", only one downpipe instead of two will be visible on the outside of the building.

**Safe:** According to data sheet LX 772 and the hQ-CAD certificate, the combined system consists of an outer DN 100 downpipe for the silent gravity main drainage with a capacity of 4.5 l/s at a water level of 35 mm and a DN 50 silent power siphonic emergency drainage inside with an additional drainage capacity of 8.2 l/sec at a water level of 75 mm.

**Complete system:** As a standard, the complete system will be delivered with a 4.2 m long downpipe, the drain, the bend that links them and all the

accessories (clamps, sealing elements...), so that it is ready for installation.

Emergency drainage

Main drainage

#### Advantages:

- 2 in 1 : integrated emergency drainage system
- patent and protective rights applied for
- one visible downpipe only
- one opening in the parapet only
- silent gravity drainage during main operations (DN 100)
- silent power siphonic drainage during emergency operations (DN 50)
- performance in accordance with data sheet LX 772 and hQ-CAD certificate
- complete system including all system components!

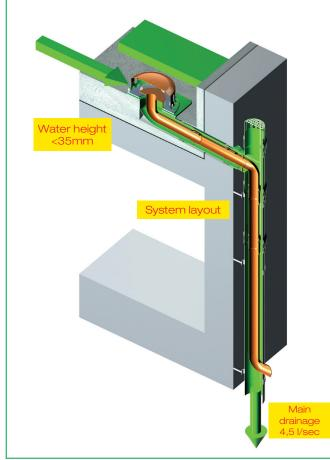
14.8.2024

### www.loro-x.com



Description of the combined system

#### <u>1. main</u> drainage system



#### 1. Main drainage system

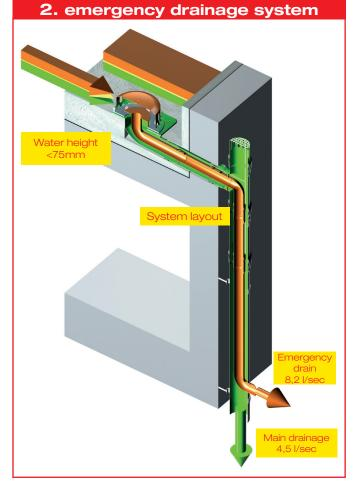
The water generated during normal precipitation will be drained

by the main drainage system as quiet as possible.

A safe LORO-X gravity drainage requires the piping system to be completely vented, as to minimize the system's suction capacity. A special LORO vent piece, which is part of the delivery, will ensure this function.

The height of the water level on the roof is not supposed to exceed 35 mm under normal operating conditions. The drainage capacity of the silent gravity drainage system at this height of the water level will amount to 4.5 l/sec.

The water will be discharged from the main drainage system into the sewer.



### 2. The combined drainage system will use its emergency performance,

when a so-called once-in-a-hundred-year rain pours down, during which the immense water quantities may exceed the capacity of the main drainage system after a short time. The aim is now to channel the additional water quantities with the safe silent power siphonic drainage off the roof.

LORO-X rain water drainage systems controls the water power and the negative air pressure generated in the system. The water power in the piping system will also contain air, so that the negative air pressure in the drain resulting will suck the water off the roof in a controlled way. The LORO-X siphonic drainage will further increase the system's suction capacity.

According to the LORO-X factory standard, the height of the water level on the roof can increase to a maximum of 75 mm during emergency operations, so that the integrated emergency drainage system (weir height 40 mm) can start its additional operation. The water will be discharged into the open area, in order not to overload the sewer, or in order to be able to dewater the roof, even if the sewer is already overloaded.

#### High performance based on the right configuration:

The system configuration which is precisely defined by the CAD-design will absolutely guarantee the capacity (hQ) of the LORO-X parapet drainage systems. Please refer to the data sheets on the following pages for more details about the precise system capacity (hQ-CAD certificate). The configuration of the LORO-X drains will ensure the optimal development of the negative air pressure required to suck the maximum water quantity off the roof.

The new LORO-X data sheets provide both the planning and the building staff with an uncomplicated, fast and safe method to order their parapet drainage as a complete system. Each system includes the drain, the piping, the fittings (for 4.2 m high downpipes), the sealing elements and the clamps for fastening the system. This will make sure that you can never forget again any necessary LORO-X system component!

AKTUELL 101 HNK ENG_3.indd	14.8.24	Vc/Hop	2/12



#### Description of the combined system

### LORO-X combined main & emergency parapet drainage systems: Safe in design and performance!

#### The pipe-in-pipe system:

"Safe in design and performance" refers to the connection between the system configuration that has been precisely generated as CAD-design and the hQ-system performance of rain water drainage systems. This can convincingly be demonstrated with the new combined LORO-X main & emergency systems:

The objective is to arrange for a quiet and steady main drainage under normal precipitation conditions with the drainage capacity necessary for such events. Heavy precipitation, on the other (hand, i.e. a so-called once-in-a-hundred-year rain), requires an emergency drainage with the water being discharged into open area, in order to prevent the excess water from getting into the sewer. Until now, such an arrangement has required two separate systems. The innovative LORO "pipe-in-pipe" principle makes it now possible to combine the two systems into one, with one roof drain and one visible downpipe!

The main drainage will be achieved by the outer DN 100 silent gravity drainage system (green flow path) which has a maximum system capacity of Q = 4.5 l/sec at a height of water level of h = 35 mm. The emergency drainage will be ensured through the inner DN 50 silent power siphonic drainage system (red flow path) which has an additional system capacity of Q = 8.2 l/sec at a roof height of the water level of h = 75 mm.

The system layout (CAD) determines the performance parameters, (i.e. the height of the water level (h), the drain (Q)  $\,$ 

and the noise the systems generates), therefore LORO will prepare an LX data sheet with a hQ-CAD certificate for all newly developed rain water drainage systems (see the following pages).

## System component 1 - The combined parapet drainage:

The rain water will enter the combined main & emergency drainage system at the new combined drain with its inner DN 50 emergency drainage weir. The combined LORO-X main & emergency cover has an extra row of slots for the free passage of the water into the emergency drain. Fixed on 3 "bolts" on the loose flange, the inlet of the emergency system adapts itself optimally to the conditions of the roof sealing, so that the emergency drainage starts operating only, when the required height of the water level is achieved.

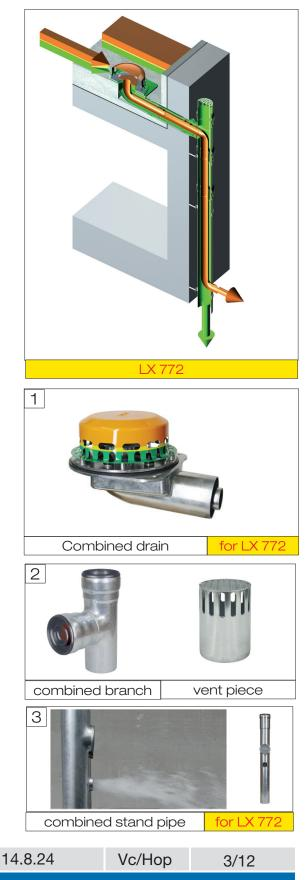
#### System component 2 - The bend:

A crucial criterion for maintaining a safe gravity drainage in the main drainage system is the proper and complete venting of the DN 100 downpipe, so that no suction effect is created. This will be ensured by the special DN 100 vent piece on the branch.

The emergency drainage system inside will therefore be a closed system, to be able to build up the required suction capacity. The length of the downpipe can be adjusted to the height of the building by using DN 100 and DN 50 LORO-X steel discharge pipes (however, please take note of the special DN 50 long-sleeve pipes!).

# System component 3 – The combined LORO-X stand pipe:

Eventually, the inner DN 50 system will have to be separated from the outer system and brought into the open area, so that the water can be discharged, as it is required for emergency drainage systems. In order to do so, the outlet is installed underneath the cleanout fitting.





**Overview** 

### Series 88 Main-Emergency-Combination

Pipe in pipe

		Main drainage	Emergency drainage
		Gravity flow	Siphonic flow
		Sil	ent
		Comb	ination
		المحافظ المحاف المحافظ المحافظ المح المحافظ المحافظ ال	
	DN	<b>100</b> (Main)	50 (Emergency)
	DN		
Roofp			50 (Emergency)
Roof p Water h Weir he	penetration height (mm) height (mm)	106 35 0	50 (Emergency) 5mm 75 40
Roof p Water h Weir he	penetration height (mm)	106 35 0	50 (Emergency) mm 75
Roof p Water h Weir he	penetration height (mm) height (mm)	106 35 0	50 (Emergency) 5 mm 75 40
Roof p Water h Weir h	benetration height (mm) keight (mm) keight (mm) keight (mm) keight (mm) keight (mm) keight (mm)	106 35 0	50 (Emergency) mm 75 40 772
Roof p Water h Weir h	benetration height (mm) height (mm) <b>K-No.</b> 9 8 7	106 35 0	50 (Emergency) mm 75 40 772
Roof p Water h Weir h	benetration height (mm) keight (mm) keight (mm) keight (mm) keight (mm) keight (mm) keight (mm)	106 35 0	50 (Emergency) mm 75 40 772
Roof p Water h Weir h	A construction con	106 35 O	50 (Emergency) mm 75 40 772
Roof p Water h Weir h	benetration height (mm) <b>X-No.</b> 9 8 7 6 5 4 3	106 35 O	50 (Emergency) mm 75 40 772
Roof p Water h Weir he	A construction con	106 35 O	50 (Emergency) mm 75 40 772

AKTUELL 101 HNK ENG_3.indd	14.8.24	Vc/Hop	4/12



LORO-X Main-Emergency-Combination

Discharge rate according to specification sheet:

with clamping flange, without upstand, galvanized steel,

with additional coating, strainer basket made of stainless steel

4,5 l/s\*

8,2 l/s\*

12,7 l/s\*

for bituminous and plastic sealing sheets

**Dimensions and weights** 

Parapet drain, Series 88,

Main:

Combi:

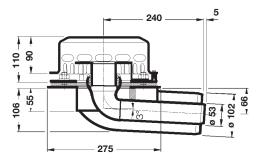
LX 772

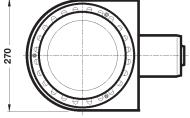
consisting of:

with clamping flange, DN 100/50

Emergency:

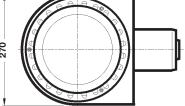
Dimensions

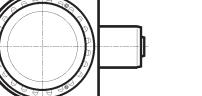




ø 260 ø 220

112





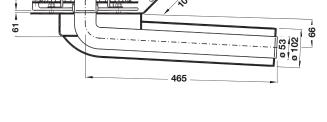


strainer basket, loose flange, compression seal\*\*,

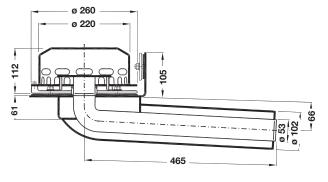
with clamping flange, 45° upstand, galvanized steel, for bituminous sealing sheets, with additional coating, strainer basket made of stainless steel

consisting of:

strainer basket, loose flange, compression seal\*\*, overflow nozzle, drain body



Art.-No. 13605.100X weight: 8,9 kg DN 100:



with clamping flange, 90° upstand, galvanized steel, for plastic sealing sheets, with additional coating, strainer basket made of stainless steel

consisting of: strainer basket, loose flange, compression seal\*\*, overflow nozzle, drain body

DN 100:	ArtNr. 13607.100X	weight: 8,9 kg
---------	-------------------	----------------

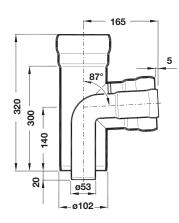
AKTUELL	101	HNK	ENG_	_2.indd
---------	-----	-----	------	---------

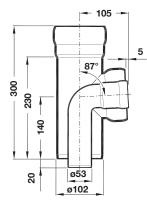
Vc/Hop 14.8.24

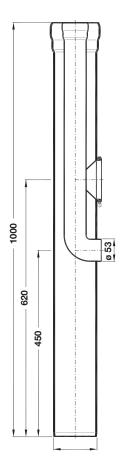
5/12



#### **Dimensions**







#### **Dimensions and weights**

#### LORO Branch 87° with bend - Pipe in pipe - DN 100/50

galvanized steel with additional coating

DN 100/50: Art.-No. 13500.100X weight: 2,7 kg

#### LORO Branch 87° with bend - Pipe in pipe - DN 100/50

short version for small distance to the parapet, galvanized steel with additional coating

DN 100/50: Art.-No. 13550.100X weight: 2,6 kg

**Important:** Installation of additional bends only after consultation with LOROWERK. For maintenance purposes, a cleaning pipe 00550.100X has to be placed in front of each bend.

# LORO Rain standpipe - Pipe in pipe - DN 100/50

galvanized steel with additional coating

DN 100/50: Art.-No. 13510.100X weight: 6,7 kg

#### Heat tracing

LOROWERK recommends to equip all main-emergencycombination parapet drains and the continuing downpipes with heat tracing provided by the customer.

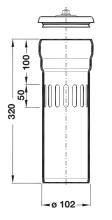
\*\* Can be omitted for bituminous sealing sheets.

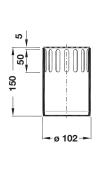
\* In accordance with test specification according to DIN EN 1253.

AKTUELL 101 HNK ENG_3.indd	14.8.24	Vc/Hop	6/12



#### **Dimensions**







### **Dimensions and weights**

# **LORO-X** Ventilation piece with closing plug, DN 100

galvanized steel with additional coating

DN 100: Art.-No. 13216.100X

weight: 2,1 kg

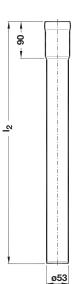
# **LORO-X** Ventilation piece with perforated plate, DN 100

galvanized steel with additional coating

DN 100: Art.-No. 13217.100X

weight: 0,7 kg

7/12



# LORO-X Pipe with long socket, DN 50

galvanized steel with additional coating

DN 50, $I_2 = 590$ mm:	ArtNo. 01302.050X	weight: 1,2 kg
DN 50, $I_2^-$ = 1090 mm:	ArtNo. 01203.050X	weight: 2,2 kg
DN 50, $I_2^- = 2090$ mm:	ArtNo. 01108.050X	weight: 4,4 kg





Specification sheet LX 772

### **Specification sheet LX 772**

### Parapet drainage system Series 88 combined main-emergency

combined main-emergency						
Gravity	flow	Siphonic	flow			
Siler	nt	Silent Po	wer			
Discharge rate:	4,5 l/sec	Discharge rate:	8,2 l/sec			
Water heigt:	35 mm	Water heigt:	75 mm			
Roof penetraion:	106 mm	Roof penetraion:	106 mm			
Diameter:	DN 100	Diameter:	DN 50			
LX-Number:	LX 772	LX-Number:	LX 772			
Weir height:	0 mm	Weir height:	40 mm			
Drain:	ventilated	Drain:	ventilated			
Downpipe:	ventilated	Downpipe:	not ventilated			
Downpipe height:	min.4,2 m	Downpipe height:	min 4,2 m			
Drainage:	in sewer	Drainage:	on floor			
Flange form:	clamping flange	Flange form: cla	mping flange			

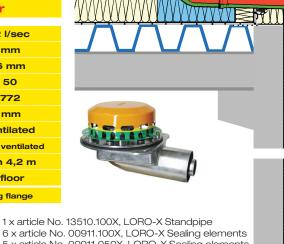
#### LX 772 Piece list

1 x article No. 13506.100X, combined main & emergency parapet drain 2 x article No. 01201.100X, LORO-X Pipe with one socket

2 x article No. 01203.050X, LORO-X Pipe with long socket

1 x article No. 13217.100X, LORO-X Vent piece 1 x article No. 13500.100X, LORO-X Pipe in pipe branch with bend 1 x article No. 01101.100X, LORO-X Pipe with one socket

1 x article No. 01108.050X, LORO-X Pipe with long socket

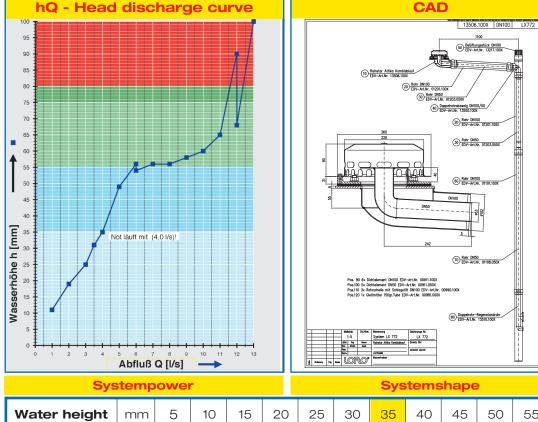


6 x article No. 00911.100X, LORO-X Sealing elements 5 x article No. 00911.050X, LORO-X Sealing elements 3 x article No. 00990.100X, LORO-X Pipe clamps 1 x article No. 00986.000X, LORO-X Lubricant 1 x article No. 13235.100X, LORO-X Sliding flange 3 x article No. 09604.200X, LORO-X Threaded rods

1100

31

ġ,



Water height       mm       5       10       15       20       25       30       35       40       45       50       55       60       65       70       75         Discharge       1/sec       0,5       1,2       1,5       2,1       3       4       4,5       4,7       4,9       5,1       8       12,0       12,3       12,7       12,7         Discharge       1/sec       0,5       1,2       1,5       2,1       3       4       4,5       4,7       4,9       5,1       8       12,0       12,3       12,6       12,7																	
			Silent						Silent Silent Power								
Water height         mm         5         10         15         20         25         30         35         40         45         50         55         60         65         70         75	Discharge	l/sec	0,5	1,2	1,5	2,1	З	4	4,5	4,7	4,9	5,1	8	12,0	12,3	12,6	12,7
	Water height	mm	5	10	15	20	25	30	35	40	45	50	55	60	65	70	75

AKTUELL 101 HNK ENG 3.indd

14.8.24

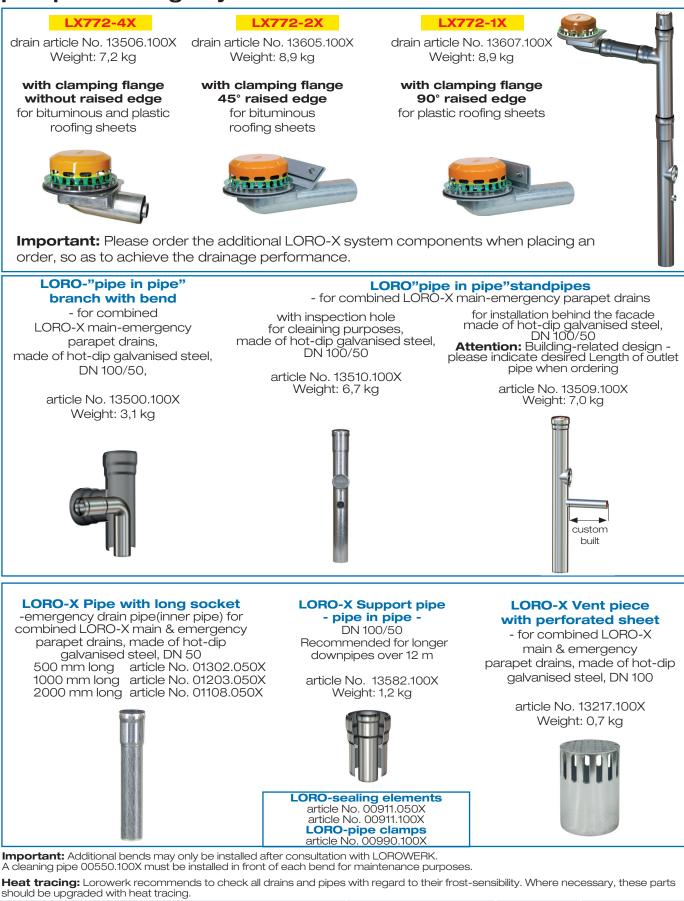
8/12



AKTUELL 101 HNK ENG 2.indd

**Specificaton sheet LX 772** 

# LORO-X combined main-emergency parapet drainage system



14.8.24

Vc/Hop

9/12




AKTUELL 101 HNK ENG_3.indd	14.8.24	Vc/Hop	10/12

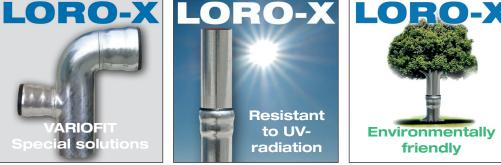


AKTUELL 101 HNK ENG_2.indd	14.8.24	Vc/Hop	11/12



Advantages of LORO-X pipe systems made of steel with LORO-X push-fit socket





Please contact us for further information or for placing an order:

### LOROWERK

**K.H. Vahlbrauk GmbH & Co. KG** Kriegerweg 1 • 37581 Bad Gandersheim, Postfach 13 80 • 37577 Bad Gandersheim Tel. +49 5382 71 0 • Telefax +49 5382 71 2 03 Internet: www.loro-x.com • e-mail: infocenter@lorowerk.de

AKTUELL 101 HNK ENG_3.indd 14.8.24 Vc/Hop 12/2
--